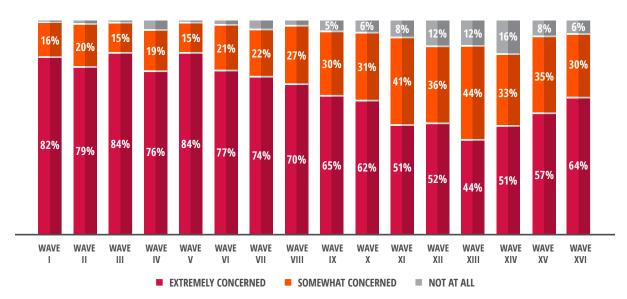
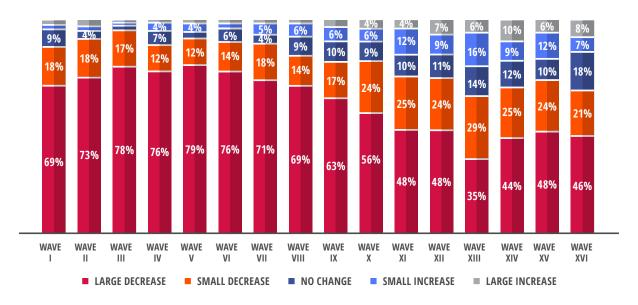
The final weekly wave of the Coronavirus survey was launched on July 2<sup>nd</sup> and ran through July 6<sup>th</sup>. The study is co-sponsored by Thryv and America's SBDC. The sample consists of Thryv clients from all 48 contiguous states and hundreds of industries. Wave XIII saw the most improvement and the most optimism. Since then things have deteriorated some and concern is increasing.

Since Wave XIII, concern has risen and small businesses have again experienced some large declines in demand.



### LEVEL OF CONCERN

### CHANGE IN DEMAND FOR GOODS & SERVICES



Statistical differences were tested at 95% on a base of 205 (Wave XV) and 125 (Wave XVI) Thryv clients. This sample represents statistically reliable data with a margin of error of +/- 6.9% (Wave XV) and +/- 8.8% (Wave XVI). All material is owned by Thryv, Inc. and no party may reproduce, manipulate, modify and prepare derivative works using this material without the prior written permission of these parties. ©2020 Thryv, Inc. All rights reserved.

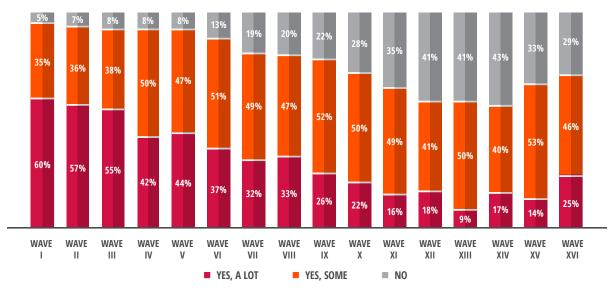




The final weekly wave of the Coronavirus survey was launched on July 2<sup>nd</sup> and ran through July 6<sup>th</sup>. The study has been co-sponsored by Thryv and America's SBDC.

### EXPECTATIONS THAT DEMAND WILL DECLINE ARE RISING

Expectations of future large declines in demand have more than doubled since Wave XIII.



### DECREASED EMPLOYEE HOURS

14% 8% 16% 16% 77% 9% 4% 9% 6% 7% 13% 15% 8% 9% 12% 14% **74%** 75% 71% 69% 70% 73% 67% 64% 65% 62% 55% 57% 56% 53% 47% 47% WAVE Ш ۷ VI VII VIII IX XII XIII XIV XVI Ш IV Х XI XV Т NOT YET, BUT WILL NEED TO NO YES

Employee hours remain unchanged.

Statistical differences were tested at 95% on a base of 205 (Wave XV) and 125 (Wave XVI) Thryv clients. This sample represents statistically reliable data with a margin of error of +/- 6.9% (Wave XV) and +/- 8.8% (Wave XVI). All material is owned by Thryv, Inc. and no party may reproduce, manipulate, modify and prepare derivative works using this material without the prior written permission of these parties. ©2020 Thryv, Inc. All rights reserved.

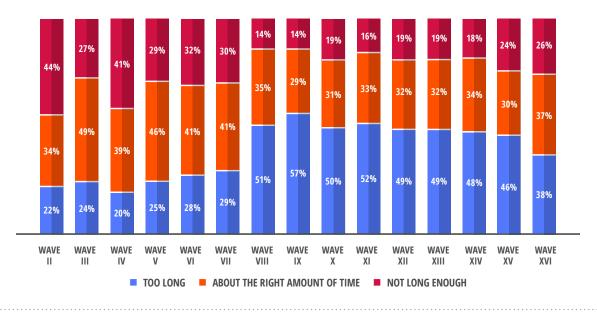




The final weekly wave of the Coronavirus survey was launched on July 2<sup>nd</sup> and ran through July 6<sup>th</sup>. The study has been co-sponsored by Thryv and America's SBDC.

### KEEPING BUSINESSES CLOSED UNTIL ALLOWED TO RE-OPEN\*

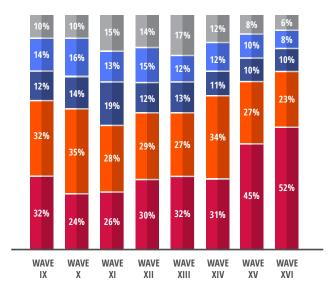
Starting in Wave VIII, about half of all small businesses interviewed thought the shutdown had lasted too long. For several weeks, the trend was flat but reversed in Wave XV.



### CONCERNED ABOUT 2ND WAVE OF VIRUS

Concern for a second round of the virus has increased from 31% that are very concerned in Wave XIV to 45% in Wave XV and 52% in Wave XVI.

- VERY CONCERNED
- SOMEWHAT CONCERNED
- NEUTRAL
- NOT VERY CONCERNED
- NOT AT ALL CONCERNED



\* Questions related to timing have been adjusted as deadlines have passed. In Wave VII, small businesses were asked about the timing of re-opening in early May. In Wave VIII and Wave IX that was changed to "the next few weeks". Reference to a date was removed in Wave X.

Statistical differences were tested at 95% on a base of 205 (Wave XV) and 125 (Wave XVI) Thryv clients. This sample represents statistically reliable data with a margin of error of +/- 6.9% (Wave XV) and +/- 8.8% (Wave XVI). All material is owned by Thryv, Inc. and no party may reproduce, manipulate, modify and prepare derivative works using this material without the prior written permission of these parties.



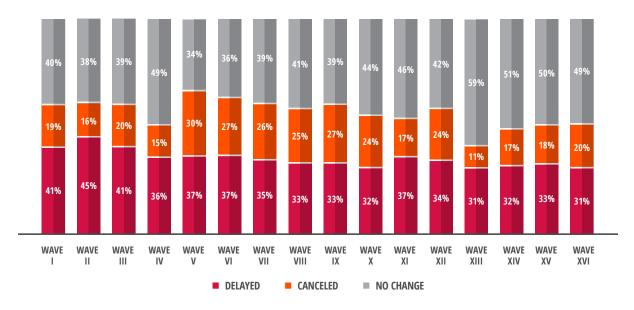




The final weekly wave of the Coronavirus survey was launched on July 2<sup>nd</sup> and ran through July 6<sup>th</sup>. The study has been co-sponsored by Thryv and America's SBDC.

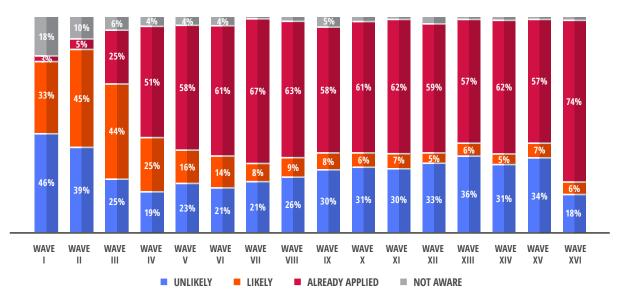
#### PLANS FOR INVESTMENTS, LOANS & EXPANSION

The cancellation and delays of future expansion and investment plans have remained fairly consistent since Wave XIV.



### PLAN TO APPLY FOR SPECIAL SBA LOAN

There was a large increase in the number that said they had already applied for an SBA loan, in fact, this was the highest percentage (74%) since the study began. Given the consistency of the data throughout the study, this may be an anomaly rather than a real difference.



Statistical differences were tested at 95% on a base of 205 (Wave XV) and 125 (Wave XVI) Thryv clients. This sample represents statistically reliable data with a margin of error of +/- 6.9% (Wave XV) and +/- 8.8% (Wave XVI). All material is owned by Thryv, Inc. and no party may reproduce, manipulate, modify and prepare derivative works using this material without the prior written permission of these parties. ©2020 Thryv, Inc. All rights reserved.



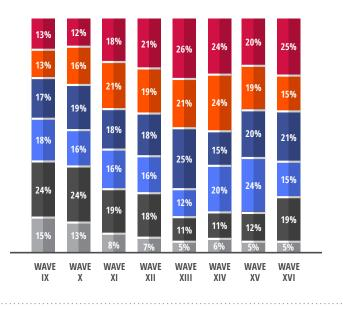


The final weekly wave of the Coronavirus survey was launched on July 2<sup>nd</sup> and ran through July 6<sup>th</sup>. The study has been co-sponsored by Thryv and America's SBDC.

#### VOLUME COMPARED TO 12-MONTHS AGO

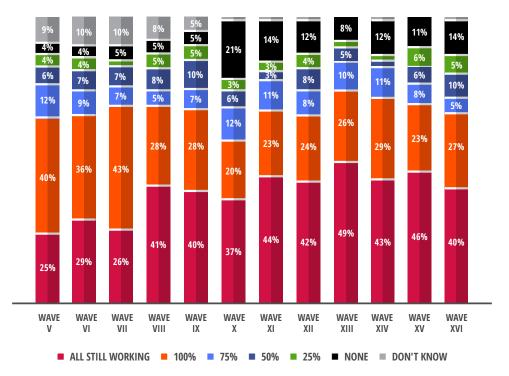
Volume compared to last year is has not changed much in the last few weeks, with between 20% and 25% saying they are at full capacity.

- **100%**
- **76-99%**
- **51-75%**
- 26-50%
- 1-25%
- WE ARE CLOSED



#### HOW MANY EMPLOYEES WILL FIRMS BRING BACK

The number of employees that have returned to work has remained steady on the high end, that is "All still working" and 100%. On the low end, the number of firms planning to bring back fewer employees appears to be trending in the wrong direction.



Statistical differences were tested at 95% on a base of 205 (Wave XV) and 125 (Wave XVI) Thryv clients. This sample represents statistically reliable data with a margin of error of +/- 6.9% (Wave XV) and +/- 8.8% (Wave XVI). All material is owned by Thryv, Inc. and no party may reproduce, manipulate, modify and prepare derivative works using this material without the prior written permission of these parties.

©2020 Thryv, Inc. All rights reserved.

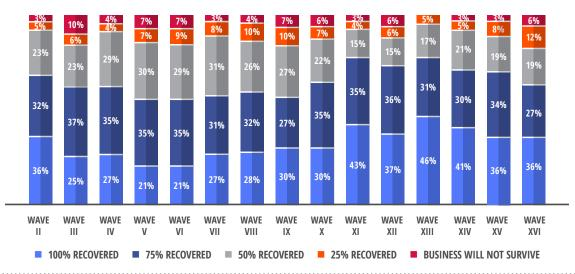




The final weekly wave of the Coronavirus survey was launched on July 2<sup>nd</sup> and ran through July 6<sup>th</sup>. The study has been co-sponsored by Thryv and America's SBDC.

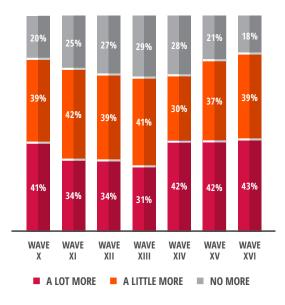
#### YOUR BUSINESS'S PROSPECTS ONE YEAR FROM NOW

Recovery 12 months from now worsened somewhat. For the first time since Wave XII those saying they would not survive reached 6% and the number that said they would only recover by 25% increased directionally to its highest level (12%) since the study began.



# DOES THE GOVERNMENT NEED TO **PROVIDE MORE STIMULUS**

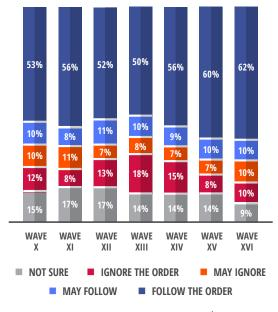
The view that more stimulus is needed increased slightly since the low point in Wave XIII.



Statistical differences were tested at 95% on a base of 205 (Wave XV) and 125 (Wave XVI) Thryv clients. This sample represents statistically reliable data with a margin of error of +/- 6.9% (Wave XV) and +/- 8.8% (Wave XVI). All material is owned by Thryv, Inc. and no party may reproduce, manipulate, modify and prepare derivative works using this material without the prior written permission of these parties. ©2020 Thryv, Inc. All rights reserved.

### IF ANOTHER **SHELTER IN PLACE ORDER** IS ISSUED

More small businesses said they will abide by any future shelter in place orders. This question makes no distinction between essential and non-essential businesses.



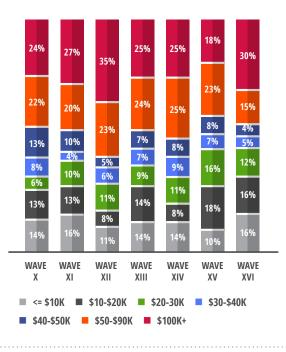




The final weekly wave of the Coronavirus survey was launched on July 2<sup>nd</sup> and ran through July 6<sup>th</sup>. The study has been co-sponsored by Thryv and America's SBDC.

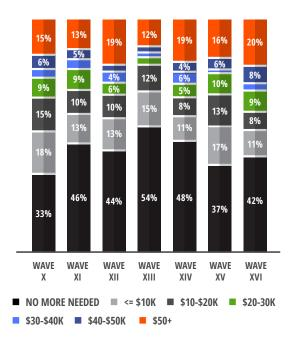
#### FUNDS RECEIVED

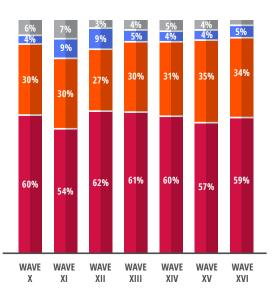
Stimulus received by this latest round of study participants tended to be at the two extremes, below \$20,000 or above \$100,000.



### ADDITIONAL FUNDS NEEDED

The need for additional stimulus has varied somewhat from week to week, so there is not a clear trend.





### MINORITY/FEMALE OWNERSHIP

- NEITHER
- FEMALE OWNED
- MINORITY OWNED
- BOTH

An option "Prefer not to say" is available for respondents. Percentages are recalculated, ignoring this response. For the question about funds received, an average of 14% prefer not to say and 15% prefer not to say how many additional funds they think they need.

Statistical differences were tested at 95% on a base of 205 (Wave XV) and 125 (Wave XVI) Thryv clients. This sample represents statistically reliable data with a margin of error of +/- 6.9% (Wave XV) and +/- 8.8% (Wave XVI). All material is owned by Thryv, Inc. and no party may reproduce, manipulate, modify and prepare

derivative works using this material without the prior written permission of these parties. ©2020 Thrvy, Inc. All rights reserved.



